

Statement of Verification

BREG EN EPD No.: 000665

Issue 01

This is to verify that the

Environmental Product Declaration provided by:

Amtico International

is in accordance with the requirements of:

EN 15804:2012+A2:2019

and

BRE Global Scheme Document SD207


This declaration is for:

1m2 Amtico Spacia Acoustic (3.75kg/m2)

Company Address

Amtico International Kingfield Road, Coventry UK CV6 5AA





Signed for BRE Global Ltd

23 January 2025

Operator

Date of First Issue



BRE/Global

23 January 2025

Date of this Issue

22 January 2030

Expiry Date



This Statement of Verification is issued subject to terms and conditions (for details visit www.greenbooklive.com/terms.

To check the validity of this statement of verification please, visit $\underline{www.greenbooklive.com/check} \ or \ contact \ us.$

BRE Global Ltd., Garston, Watford WD25 9XX.

Emma Baker

T: +44 (0)333 321 8811 F: +44 (0)1923 664603 E: Enquiries@breglobal.com





Environmental Product Declaration

EPD Number: 000665

General Information

EPD Programme Operator	Applicable Product Category Rules
BRE Global Watford, Herts WD25 9XX United Kingdom	BRE 2023 Product Category Rules (PN 514 Rev 3.1) for Type III environmental product declaration of construction products to EN 15804:2012+A2:2019
Commissioner of LCA study	LCA consultant/Tool
Amtico International Kingfield Road, Coventry UK CV6 5AA	John Baggaley/BRE LINA A2
Declared/Functional Unit	Applicability/Coverage
1m ² Amtico Spacia Acoustic (3.75kg/m ²)	Product Specific.
EPD Type	Background database
Cradle to Gate with options	Ecoinvent v3.8
Demonstra	tion of Verification
CEN standard EN 15	5804 serves as the core PCR ^a
Independent verification of the declara □Internal	ation and data according to EN ISO 14025:2010 ⊠ External
(Where appropring Ro	riate ^b)Third party verifier: ger Connick
a: Product category rules	

a: Product category rules

b: Optional for business-to-business communication; mandatory for business-to-consumer communication (see EN ISO 14025:2010, 9.4)

Comparability

Environmental product declarations from different programmes may not be comparable if not compliant with EN 15804:2012+A2:2019. Comparability is further dependent on the specific product category rules, system boundaries and allocations, and background data sources. See Clause 5.3 of EN 15804:2012+A2:2019 for further guidance



Information modules covered

	Duadua		Const					Use sta	ge				End	-£ 1:£-		Benefits and loads beyond
	Product		Construction		Related to the building fabric			Relat	ted to uilding	End-of-life				the system boundary		
A 1	A2	А3	A4	A5	B1	B2	В3	B4	В5	В6	В7	C1	C2	C3	C4	D
Raw materials supply	Transport	Manufacturing	Transport to site	Construction – Installation	Use	Maintenance	Repair	Replacement	Refurbishment	Operational energy use	Operational water use	Deconstruction demolition	Transport	Waste processing	Disposal	Reuse, Recovery and/or Recycling potential
$\overline{\mathbf{A}}$	$\overline{\mathbf{Q}}$	$\overline{\mathbf{V}}$		$\overline{\mathbf{A}}$		$\overline{\mathbf{V}}$						$\overline{\mathbf{V}}$	$\overline{\checkmark}$	$\overline{\mathbf{V}}$	$\overline{\mathbf{A}}$	\square

Note: Ticks indicate the Information Modules declared.

Manufacturing site(s)

Amtico International Kingfield Road Coventry United Kingdom CV6 5AA

Construction Product:

Product Description

Amtico Spacia Acoustic is a LVT Flooring collection, consisting of a range of Wood and Stone designs, available in a range of finishes, sizes and parquet laying patterns.

Amtico Spacia Acoustic products have a total thickness of 3.5mm, with a 0.55mm wear layer and 1mm acoustic foam backing, providing a usage classification (EN 651) of

- 1. 23 Heavy Domestic
- 2. 33 Heavy Commercial
- 3. 42 General Light Industrial

Amtico Spacia Acoustic reduces impact noise transmission by up to 18dB.

The Spacia Acoustic Collection comes with a 25 year wear out warranty for residential installation and 10 years for commercial use.

Spacia Acoustic is manufactured from ortho-phthalate free plasticisers, contains up to 24% recycled preconsumer content and also includes an antimicrobial additive, for enhanced hygiene and protection from bacteria and viruses such as MRSA, E.coli and SARS-CoV-2.

Spacia Acoustic is a low VOC product, certified to Eurofins Indoor Air Comfort Gold and Finnish RTS M1.



Technical Information

Property	Value, Unit
Usage Classification (EN ISO 10874)	23,33,42
Manufacturing Standard (EN 651)	Conforms
Wear Layer Thickness (EN ISO 24340)	0.55mm
Acoustic Foam Thickness (EN ISO 24340)	1.0mm
Total Thickness (EN ISO 24346)	3.5mm
Weight (EN ISO 23997)	3,750g/m²
Flammability /Smoke Emissions (EN 13501-1)	Bfl s1
Impact Noise Reduction (EN ISO 717-2)	18dB
Slip Resistance (EN13893)	Class DS
Electrostatic Propensity (EN 1815)	≤2kV
Thermal Resistance (EN 12664)	0.032m ² K/W
VOC Emissions Eurofins Indoor Air Comfort Gold	IACG-352-01-12-2020
Full TDS can be found at www.amtico.com	

Construction | Multiple Performance System

Total thickness of product: 3.5mm*

A. Quantum Guard Elite

Amtico's patented urethane formula provides superior durability and resistance against abrasions and stains. The reinforced low gloss finish is highly realistic.

B. High density 0.55mm wear layer

Toughened upper layer, giving excellent impact resistance and high clarity, allowing the product designs to shine through.

C. Design layer

Carefully crafted print films create the distinctive $\mbox{\sc Amtico}$ Wood and Stone product designs.

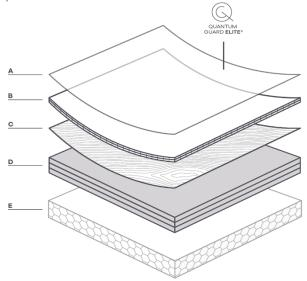
D. Backing layers

The foundation of the product, providing long lasting stability. Contains up to 32% recycled pre-consumer content.

E. Acoustic backing layer (optional)

Reduces the impact sound by up to 18dB and provides an extra level of comfort underfoot.

Please note, Spacia's four Heritage Oaks are not available as an Acoustic option.





Main Product Contents

Material/Chemical Input	%
Polyurethane Lacquer	<0.5
Polyvinyl Chloride	40
Plasticisers	12
Print Film	3
Calcium Carbonate	37
Stabilisers, Process Aids & Pigments	<2
Acoustic Foam & Adhesive	5
Click here to enter text.	Click here to enter text.

Manufacturing Process

The product is constructed by the thermal lamination of the wear layer plies, print film and backing plies. The wear layer and backing plies are all manufactured as follows,

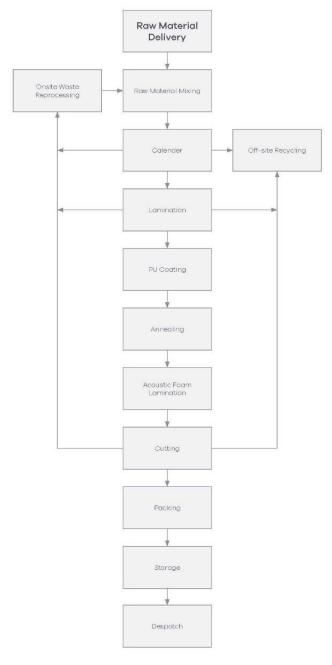
- Required ply raw materials are blended.
- The ply blend is then heated and calendered on a mill to produce a ply of the required thickness.
- The plies required to form the end-product, along with the print film, are thermally laminated together under pressure, to form the final product.
- The product is then polyurethane coated, and the acoustic foam applied, before being cut to size, boxed and dispatched to the customer.
- For process diagram see attached document.



Process flow diagram

Amtico Production Process

QSF-TEC.0035



Amtico International Head Office Kingfield Road, Coventry CV6 5AA, UK +44 (0) 24 7686 1400 info@amtico.com amtico.com





Construction Installation

Amtico Spacia Acoustic should be bonded with a suitably low emissions adhesive to an appropriately prepared subfloor as detailed in BS 8203.

Details for Amtico Spacia Acoustic installation can be found at www.amtico.com.

Use Information

All Amtico Spacia Acoustic manufacturing sites are all certificated to ISO 9001, ISO 14001 and ISO 45001. Amtico Spacia Acoustic adheres to the emission requirements of Indoor Air Comfort Gold, German AgBB/DIBt, Belgium, and is rated as A+ in the French "Emissions dans l'air interieur" scheme.

End of Life

At the end of the product's life, the flooring is mechanically removed from the subfloor and disposed of by landfill, incineration/energy recovery or recycling. It is assumed that no energy is required to remove the floor.

It is assumed that 87% of the product will go to landfill, 12% to incineration/energy recovery schemes and 1% to recycling. The distance travelled from the demolition site to a disposal site will be no more than 200km.



Life Cycle Assessment Calculation Rules

Declared / Functional unit description

1m² Amtico Spacia Acoustic(3.75kg/m²)

System boundary

This is a cradle-to-gate with options LCA study that follows the modular design defined in EN15804:2012+A2:2019 and BRE 2023 Product Category Rules (PN 514 Rev 3.1) and includes the processes covered in the manufacturing site and product stage A1 to A3, A4, A5, B2, C1-C4 and D.

Data sources, quality and allocation

Specific primary data derived from Amtico's production process in the Coventry factory, have been modelled using the BRE LINA A2 software and the Ecoinvent v3.8 (2021) database. In accordance with the requirements of EN15804:2012+A2:2019, the most current available data has been used. The manufacturerspecific data from Amtico covers a period of one year (01/01/2021 – 31/12/2021). Secondary data has been obtained for all other upstream and downstream processes that are beyond the control of the manufacturer (i.e., raw material production) from the Ecoinvent v3.8 (2021) database. All Ecoinvent v3.8 (2021) datasets are complete within the context used and conform to the system boundary and the criteria for the exclusion of inputs and outputs, according to the requirements specified in EN15804:2012+A2:2019.

Amtico manufactures other LVT products at its production site, in addition to the product covered by this EPD. Calculations were performed to enable allocation of total site energy use, water and waste to the Amtico Spacia Acoustic product. Allocation procedures were by mass allocation and are according to EN 15804 and are based on the ISO14044 guidance. All the input and output materials such as packaging, transportation, energy, water use and wastes are included. Only exceptions are outputs to air, water or soil as these are not measured at the site.

Products manufactured in Coventry are then distributed in the UK, across Europe, Scandinavia, the Middle and Far East. The average distance transported for each geographical market was calculated by multiplying the distance travelled by the percentage sales volume by square meter. Regions where sales were less than 1% were not considered.

The electricity supply was determined by the electricity supplier's meters. The assumed electricity generation GWP was 0.312 kg CO₂ eq./kWh (Electricity, GB).

Natural gas is used for heat generation and steam production. The assumed GWP was 0.232 kg CO₂ eq./kWh (Natural gas, at industrial furnace, GB).

Wastewater to sewer was determined by a water meter.

Module C4 end of life assumes that 1% of the PVC flooring is recycled, 12% is used in energy recovery/incineration, with the remainder going to landfill. This ratio is based on a study performed by BRE.

Quality Level	Geographical representativeness	Technical representativeness	Time representativeness
Very Good	Data from area under study.	Data from processes and products under study. Same state of technology applied as defined in goal and scope (i.e., identical technology).	There is less than 5 years between the Ecoinvent v3.8 (2021) LCI reference year, and the time period for which the LCA was undertaken.

Specific UK datasets have been selected from the Ecoinvent v3.8 (2021) LCI for this LCA. The quality level of geographical and technical representativeness is therefore Very Good. The quality level of time Expiry Date 22 January 2030

© BRE Global Ltd, 2022



representativeness is Very Good as the background LCI datasets are based on Ecoinvent v3.8 (2021) which was compiled in 2021. Therefore, there is less than 5 years between the Ecoinvent v3.8 (2021) LCI reference year and the time period for which the LCA was undertaken.

Cut-off criteria

All stages of the manufacturing process have been included. Transport distances to site were not calculated for Sales Business Units with <1% of product sales. The product life was based on the residential warranties 25 years warranty. All inputs or outputs have been included and all raw materials, packaging and transport, energy, water use and wastes, are included, except for direct emissions to air, water and soil, which are not measured. Upstream extraction and/or processing of inputs are included within the use of the background datasets within BRE LINA A2.



LCA Results

(MND = module not declared; MNR = module not relevant; INA = indicator not assessed; AGG = aggregated)

Parameters de							,	33	3 - 7
			GWP- total	GWP- fossil	GWP- biogenic	GWP- luluc	ODP	AP	EP- freshwate r
			kg CO₂ eq	kg CO₂ eq	kg CO₂ eq	kg CO₂ eq	kg CFC11 eq	mol H ⁺ eq	kg (PO ₄) ³⁻ eq
	Raw material supply	A1	6.12e+0	5.16e+0	4.65e-1	4.91e-1	8.82e-6	2.35e-2	4.00e-3
Product stage	Transport	A2	1.87e-1	1.87e-1	1.17e-4	8.89e-5	4.22e-8	2.39e-3	9.99e-6
1 Toddet Stage	Manufacturing	A3	1.84e+0	2.12e+0	-2.84e-1	3.13e-3	1.64e-7	5.56e-3	3.17e-4
	Total (of product stage)	A1-3	8.15e+0	7.46e+0	1.80e-1	4.94e-1	9.03e-6	3.14e-2	4.33e-3
Construction	Transport	A4	7.75e-1	7.73e-1	1.74e-3	4.86e-4	1.63e-7	4.29e-3	1.13e-4
process stage	Construction	A5	1.25e+0	7.84e-1	3.86e-1	8.21e-2	3.54e-7	4.07e-3	6.83e-4
	Use	B1	MND	MND	MND	MND	MND	MND	MND
	Maintenance	B2	1.27e+0	1.22e+0	4.76e-2	1.12e-3	1.21e-7	9.03e-3	5.25e-4
	Repair	В3	MND	MND	MND	MND	MND	MND	MND
Use stage	Replacement	B4	MND	MND	MND	MND	MND	MND	MND
	Refurbishment	B5	MND	MND	MND	MND	MND	MND	MND
	Operational energy use	B6	MND	MND	MND	MND	MND	MND	MND
	Operational water use	B7	MND	MND	MND	MND	MND	MND	MND
87% Landfill, 12% I Recovery, 1% Recy		'							
	Deconstruction, demolition	C1	0.00e+0	0.00e+0	0.00e+0	0.00e+0	0.00e+0	0.00e+0	0.00e+0
= 1.70%	Transport	C2	1.25e-1	1.25e-1	1.06e-4	4.89e-5	2.88e-8	5.06e-4	8.03e-6
End of life	Waste processing	СЗ	9.64e-1	9.62e-1	2.02e-3	1.40e-4	3.09e-8	7.45e-4	4.34e-5
	Disposal	C4	2.75e-1	2.75e-1	3.45e-4	3.60e-5	1.05e-8	3.00e-4	5.03e-6
Potential benefits and loads beyond the system boundaries	Reuse, recovery, recycling potential	D	-3.50e-1	-3.45e-1	-3.77e-3	-3.58e-4	-5.97e-8	-1.90e-3	-1.67e-4

GWP-total = Global warming potential, total.

GWP-fossil = Global warming potential, fossil.

GWP-biogenic = Global warming potential, biogenic.

GWP-luluc = Global warming potential, land use and land use change.

ODP = Depletion potential of the stratospheric ozone layer. AP = Acidification potential, accumulated exceedance; and EP-freshwater = Eutrophication potential, fraction of nutrients reaching freshwater end compartment



Parameters d	escribing envi	ironm	ental im	pacts					
			EP- marine	EP- terrestrial	POCP	ADP- mineral &metals	ADP- fossil	WDP	PM
			kg N eq	mol N eq	kg NMVOC eq	kg Sb eq	MJ, net calorific value	m³ world eq deprived	disease incidence
	Raw material supply	A1	6.15e-3	4.36e-2	1.58e-2	8.57e-5	1.27e+2	4.48e+0	2.19e-7
Product stage	Transport	A2	6.20e-4	6.85e-3	1.88e-3	3.99e-7	2.74e+0	1.14e-2	1.64e-8
Floudel stage	Manufacturing	A3	1.70e-3	1.57e-2	4.01e-3	5.24e-6	4.77e+1	4.29e-1	4.53e-8
	Total (of product stage)	A1-3	8.47e-3	6.61e-2	2.17e-2	9.14e-5	1.78e+2	4.92e+0	2.8e-7
Construction	Transport	A4	1.30e-3	1.43e-2	4.64e-3	1.14e-5	1.15e+1	8.36e-2	8.34e-8
process stage	Construction	A5	1.31e-3	8.69e-3	2.91e-3	1.12e-5	1.81e+1	9.29e-1	4.20e-8
	Use	B1	MND	MND	MND	MND	MND	MND	MND
	Maintenance	B2	5.20e-3	1.60e-2	5.22e-3	1.74e-5	3.55e+1	1.55e+0	1.05e-7
	Repair	В3	MND	MND	MND	MND	MND	MND	MND
Use stage	Replacement	B4	MND	MND	MND	MND	MND	MND	MND
ŭ	Refurbishment	B5	MND	MND	MND	MND	MND	MND	MND
	Operational energy use	B6	MND	MND	MND	MND	MND	MND	MND
	Operational water use	В7	MND	MND	MND	MND	MND	MND	MND
87% Landfill, 12% Recovery, 1% Recovery	Incineration/Energy /cled	′							
	Deconstruction, demolition	C1	0.00e+0	0.00e+0	0.00e+0	0.00e+0	0.00e+0	0.00e+0	0.00e+0
End of Pfe	Transport	C2	1.52e-4	1.67e-3	5.10e-4	4.33e-7	1.88e+0	8.48e-3	1.08e-8
End of life	Waste processing	СЗ	2.20e-4	2.00e-3	5.61e-4	1.09e-6	1.60e+0	1.79e+0	6.43e-9
	Disposal	C4	1.29e-3	1.10e-3	3.73e-4	1.14e-7	8.14e-1	3.65e-2	5.92e-9
Potential benefits and loads beyond the system boundaries	Reuse, recovery, recycling potential	D	-2.99e-4	-2.97e-3	-8.71e-4	-1.51e-6	-5.98e+0	-1.59e-1	-1.42e-8

EP-marine = Eutrophication potential, fraction of nutrients reaching marine end compartment.

EP-terrestrial = Eutrophication potential, accumulated

exceedance.

POCP = Formation potential of tropospheric ozone.

ADP-mineral & metals = Abiotic depletion potential for non-fossil resources;

ADP-fossil = Depletion potential of the stratospheric ozone layer; WDP = Water (user) deprivation potential, deprivation-weighted water consumption; and PM = Particulate matter.



Parameters de	scribing envi	ronme	ntal impacts				
			IRP	ETP-fw	HTP-c	HTP-nc	SQP
			kBq U ²³⁵ eq	CTUe	CTUh	CTUh	dimensionless
			KBq U-∞ eq	Cide	Cron	Cron	aimensioniess
	Raw material supply	A1	6.48e-1	1.37e+2	1.01e-8	1.64e-7	3.65e+1
5	Transport	A2	1.35e-2	2.02e+0	7.89e-11	2.00e-9	2.27e+0
Product stage	Manufacturing	А3	1.23e+0	2.28e+1	9.19e-10	1.39e-8	4.58e+1
	Total (of product stage)	A1-3	1.89e+0	1.61e+2	1.11e-8	1.79e-7	8.45e+1
Construction	Transport	A4	7.24e-2	1.15e+1	1.24e-9	1.47e-8	5.52e+0
process stage	Construction	A5	1.25e-1	2.12e+1	7.45e-10	1.64e-8	8.66e+0
	Use	B1	MND	MND	MND	MND	MND
	Maintenance	B2	7.26e-2	1.01e+2	3.35e-9	6.36e-8	5.56e+0
	Repair	В3	MND	MND	MND	MND	MND
Use stage	Replacement	B4	MND	MND	MND	MND	MND
	Refurbishment	B5	MND	MND	MND	MND	MND
	Operational energy use	B6	MND	MND	MND	MND	MND
	Operational water use	B7	MND	MND	MND	MND	MND
87% Landfill, 12% In Recovery, 1% Recyc	cineration/Energy	•					
,	Deconstruction, demolition	C1	0.00e+0	0.00e+0	0.00e+0	0.00e+0	0.00e+0
	Transport	C2	9.69e-3	1.47e+0	4.76e-11	1.54e-9	1.29e+0
End of life	Waste processing	C3	1.07e-2	5.30e+1	2.09e-10	1.49e-8	9.39e-1
	Disposal	C4	3.85e-3	1.26e+1	2.78e-11	2.45e-9	1.93e+0
Potential benefits and loads beyond the system boundaries	Reuse, recovery, recycling potential	D	-7.15e-2	-5.46e+0	-1.18e-10	-3.46e-9	-1.46e+0

IRP = Potential human exposure efficiency relative to U235. ETP-fw = Potential comparative toxic unit for ecosystems. HTP-c = Potential comparative toxic unit for humans;

HTP-nc = Potential comparative toxic unit for humans; and SQP = Potential soil quality index.



Parameters de	scribing reso	urce	use, primary	energy				
			PERE	PERM	PERT	PENRE	PENRM	PENRT
			MJ	MJ	MJ	MJ	MJ	MJ
	Raw material supply	A1	7.40e+0	3.38e+0	1.08e+1	7.58e+1	5.13e+1	1.27e+2
Product stage	Transport	A2	3.09e-2	0.00e+0	3.09e-2	2.69e+0	0.00e+0	2.69e+0
Froduct stage	Manufacturing	А3	6.77e+0	5.71e+0	1.25e+1	4.19e+1	6.02e+0	4.79e+1
	Total (of product stage)	A1-3	1.42+1	9.09e+0	2.33e+1	1.20e+2	5.73e+1	1.78e+2
Construction	Transport	A4	3.11e-1	0.00e+0	3.11e-1	1.13e+1	0.00e+0	1.13e+1
process stage	Construction	A5	-2.45e+0	5.68e+0	3.23e+0	7.49e+0	8.80e+0	1.63e+1
	Use	B1	MND	MND	MND	MND	MND	MND
	Maintenance	B2	1.59e+0	0.00e+0	1.59e+0	1.30e+1	2.09e+1	3.39e+1
	Repair	В3	MND	MND	MND	MND	MND	MND
Use stage	Replacement	B4	MND	MND	MND	MND	MND	MND
	Refurbishment	B5	MND	MND	MND	MND	MND	MND
	Operational energy use	B6	MND	MND	MND	MND	MND	MND
	Operational water use	В7	MND	MND	MND	MND	MND	MND
87% Landfill, 12% In Recovery, 1% Recyc	cineration/Energy	· ·						
	Deconstruction, demolition	C1	0.00e+0	0.00e+0	0.00e+0	0.00e+0	0.00e+0	0.00e+0
	Transport	C2	2.66e-2	0.00e+0	2.66e-2	1.85e+0	0.00e+0	1.85e+0
End of life	Waste processing	С3	1.37e-1	0.00e+0	1.37e-1	-9.80e+0	1.13e+1	1.47e+0
	Disposal	C4	1.46e-2	0.00e+0	1.46e-2	-6.94e+1	7.02e+1	8.00e-1
Potential benefits and loads beyond the system boundaries	Reuse, recovery, recycling potential	D	-5.23e-1	0.00e+0	-5.23e-1	-2.91e+0	7.81e-1	-2.13e+0

PERE = Use of renewable primary energy excluding renewable primary energy used as raw materials.

PERM = Use of renewable primary energy resources used as raw

PERM = Use of renewable primary energy resources used as raw materials.

PERT = Total use of renewable primary energy resources;

PENRE = Use of non-renewable primary energy excluding non-renewable primary energy resources used as raw materials.

PENRM = Use of non-renewable primary energy resources used as raw materials.

PENRT = Total use of non-renewable primary energy resource



			SM	RSF	NRSF	FW
			kg	MJ net calorific value	MJ net calorific value	m ³
	Raw material supply	A1	3.13e-2	0.00e+0	0.00e+0	1.06e-1
Due donat ete en	Transport	A2	0.00e+0	0.00e+0	0.00e+0	2.80e-4
Product stage	Manufacturing	A3	1.75e-1	4.32e-7	0.00e+0	1.07e-2
	Total (of product stage)	A1-3	2.06e-1	4.32e-7	0.00e+0	1.17e-1
Construction	Transport	A4	0.00e+0	0.00e+0	0.00e+0	2.08e-3
process stage	Construction	A5	6.22e-3	1.30e-8	0.00e+0	2.19e-2
	Use	B1	MND	MND	MND	MND
_	Maintenance	B2	3.95e-3	0.00e+0	0.00e+0	3.66e-2
	Repair	В3	MND	MND	MND	MND
Use stage	Replacement	B4	MND	MND	MND	MND
	Refurbishment	B5	MND	MND	MND	MND
	Operational energy use	B6	MND	MND	MND	MND
	Operational water use	B7	MND	MND	MND	MND
87% Landfill, 12% Recovery, 1% Rec	Incineration/Energy					
••	Deconstruction, demolition	C1	0.00e+0	0.00e+0	0.00e+0	0.00e+0
	Transport	C2	0.00e+0	0.00e+0	0.00e+0	2.10e-4
End of life	Waste processing	С3	0.00e+0	0.00e+0	0.00e+0	4.19e-2
	Disposal	C4	0.00e+0	0.00e+0	0.00e+0	8.57e-4
Potential benefits and loads beyond the system boundaries	Reuse, recovery, recycling potential	D	0.00e+0	0.00e+0	0.00e+0	-3.91e-3

SM = Use of secondary material. RSF = Use of renewable secondary fuels; NRSF = Use of non-renewable secondary fuels. FW = Net use of fresh water



Other environn	nental informati	on desc	cribing waste categori	es	
			HWD	NHWD	RWD
			kg	kg	kg
	Raw material supply	A1	3.32e-1	7.42e+0	2.19e-4
Product stage	Transport	A2	3.11e-3	4.51e-2	1.15e+1
Froduct stage	Manufacturing	A3	8.66e-2	1.39e+0	3.36e-4
	Total (of product stage)	A1-3	4.22e-1	8.86e+0	1.15e+1
Construction	Transport	A4	2.40e-2	4.90e-1	7.26e+1
process stage	Construction	A5	5.48e-2	1.26e+0	3.46e-1
	Use	B1	MND	MND	MND
	Maintenance	B2	9.13e-2	1.61e+0	2.37e-1
	Repair	В3	MND	MND	MND
Use stage	Replacement	B4	MND	MND	MND
	Refurbishment	B5	MND	MND	MND
	Operational energy use	B6	MND	MND	MND
	Operational water use	B7	MND	MND	MND
87% Landfill, 12% Recovery, 1% Rec	Incineration/Energy				
	Deconstruction, demolition	C1	0.00e+0	0.00e+0	0.00e+0
Fadatite	Transport	C2	2.08e-3	3.69e-2	1.28e-5
End of life	Waste processing	C3	2.49e-1	6.13e-1	7.33e-6
	Disposal	C4	1.62e-3	3.30e+0	4.83e-6
Potential benefits and loads beyond the system boundaries	Reuse, recovery, recycling potential	D	-1.01e-2	-7.63e-1	-1.74e-5

HWD = Hazardous waste disposed; NHWD = Non-hazardous waste disposed; RWD = Radioactive waste disposed



			CRU	MFR	MER	EE	Biogenic carbon (product)	Biogenic carbon (packaging)
			kg	kg	kg	MJ per energy carrier	kg C	kg C
	Raw material supply	A1	0.00e+0	0.00e+0	0.00e+0	0.00e+0	-6.75e-2	0.00e+0
Product stage	Transport	A2	0.00e+0	0.00e+0	0.00e+0	0.00e+0	0.00e+0	0.00e+0
Product stage	Manufacturing	A3	0.00e+0	1.91e-1	2.79e-8	8.53e-4	9.36e-3	-1.50e-1
	Total (of product stage)	A1-3	0.00e+0	1.91e-1	2.79e-8	8.53e-4	-5.82e-2	-1.50e-1
Construction	Transport	A4	0.00e+0	0.00e+0	0.00e+0	0.00e+0	0.00e+0	0.00e+0
process stage	Construction	A5	0.00e+0	3.65e-1	6.86e-9	2.56e-5	1.14e-2	7.68e-2
	Use	B1	MND	MND	MND	MND	MND	MND
	Maintenance	B2	0.00e+0	5.65e-2	0.00e+0	0.00e+0	0.00e+0	0.00e+0
	Repair	В3	MND	MND	MND	MND	MND	MND
Use stage	Replacement	B4	MND	MND	MND	MND	MND	MND
	Refurbishment	B5	MND	MND	MND	MND	MND	MND
	Operational energy use	В6	MND	MND	MND	MND	MND	MND
	Operational water use	В7	MND	MND	MND	MND	MND	MND
87% Landfill, 12% Recovery, 1% Rec	Incineration/Ene	rgy						
<u>.</u>	Deconstruction, demolition	C1	0.00e+0	0.00e+0	0.00e+0	0.00e+0	0.00e+0	0.00e+0
F - 4 - 6 PG -	Transport	C2	0.00e+0	0.00e+0	0.00e+0	0.00e+0	0.00e+0	0.00e+0
End of life	Waste processing	C3	0.00e+0	3.75e-2	4.50e-1	0.00e+0	0.00e+0	0.00e+0
	Disposal	C4	0.00e+0	0.00e+0	0.00e+0	0.00e+0	0.00e+0	0.00e+0
Potential benefits and loads beyond the system boundaries	Reuse, recovery, recycling potential	D	0.00e+0	0.00e+0	0.00e+0	0.00e+0	0.00e+0	0.00e+0

CRU = Components for reuse; MFR = Materials for recycling MER = Materials for energy recovery; EE = Exported Energy



Scenarios and additional technical information

Scenario	Parameter	Units	Results		
	Products manufactured at Coventry are disturbed in the UK, across Europe, Scandinavia, the Middle and Far East. The average distance transported for each geographical market was calculated by multiplying the distance travelled by the percentage sales volume by square met Regions where sales were less than 1% of the total sales were not considered. The sales volumes were those in 2021. The transportation data is taken from Ecoinvent v3.8 (2021) datasets.				
	UK Direct Delivery:	Diesel / Van	0.32l/km		
	Distance:	km	190		
	Capacity utilisation (incl. empty returns)	%	61		
	Bulk density of transported products	kg/m³	1071		
A4 – Transport to the building site	Worldwide: Road	Diesel / 16-32 tonne Lorry	0.032l/km		
	Distance:	km	370		
	Capacity utilisation (incl. empty returns)	%	61		
	Bulk density of transported productskg/m3	kg/m³	1071		
	Worldwide: Sea	Marine Bunker Oil / Container Ship	0.21tonnes/k		
	Distance:	km	61		
	Capacity utilisation (incl. empty returns)	%	65		
	Bulk density of transported productskg/m3	kg/m³	1071		
A5 – Installation in he building	Amtico Spacia Acoustic should be bonded with a suitable, low emissions adhesive to an appropriately prepared subfloor as detailed in BS 8203. Full details on installation can be found at www.amtico.com				
	Installation Wastage Rate	%	3		
	Post installation Cleaning	l/m2	0.02		
	Ancillary Materials	Mass per unit area of product installed kg/m2	0.287		
	Material Waste	Installation off cuts mass per unit area of product installed kg/m2	0.1125		
	Cardboard Packaging	Mass per unit area of product installed kg/m2	0.181		
	Wood Packaging	Mass per unit area of product installed kg/m2	0.240		



Scenarios and additional technical information						
Scenario	Parameter	Units	Result	s		
	Shrink Wrap	Mass per unit area of product installed kg/m2	0.007			
B2 – Maintenance	The required recommended cleaning and maintenance regime is dependent on the place of installation and the foot traffic over the floor. High traffic areas will generally require more cleaning and maintenance than low traffic situations. Dry cleaning may be performed with a dust mop or with a vacuum cleaner. Wet cleaning can be performed with a mop, detergent and water. Power cleaning is also a possibility with scrubber driers etc. The calculations are assumed for 1m² per year.					
	52 Wet Cleans per year (Water use)	l/yr./m2	3.224			
	Detergent usage	kg/yr./m²	0.0416			
Reference service life	Amtico International (hereinafter referred to as the Company) hereby guarantees that in the event of the Amtico Spacia Acoustic flooring supplied to the original purchaser under this agreement, requiring replacement due to 'Wear-out' from normal foot traffic within twenty-five years from the date of purchase, The floor will be repaired or replaced with the same or similar material free of charge. 'Wear-out' means the removal of the pattern and colour from the Amtico Spacia Acoustic floor caused by the removal of the protective wear layer. Reference service life used in LCA was the residential warranty.					
	Residential Product Warranty.	Years	25			
C1 Deconstruction	At the product's end of life that the product is manually mechanically removed from the sub-floor. No ancillary materials, energy or water was required for the process.			3.75		
	It has been assumed that the disposal facility will be within 200km of the demolition site.					
C2 Transport	Disposal from demolition site to landfill		km	174		
	Disposal from demolition site to incinerator/energy recovery plant		km	24		
	Disposal from demolition site to recycling plant		km	2		
C3 Waste Processing	Minimal waste processing was considered necessary with no further ancillary materials, energy or water required.					
	87% of the material is assumed to go to landfill		kg/m²	3.26		
C4 Disposal	12% is incinerated /energy recovery		kg/m²	0.45		
	1% is recycled		kg/m²	0.04		



Scenarios and additional technical information					
Scenario	Parameter	Units	Results		
Module D	BRE BREEAM PEP scheme used a recycling figure of 1% in its calculations. (2008). An Axion report "Post-Zero Avoidable Waste in Flooring-Towards a Circular Economy", published February 2022, also has a figure of 1%.	kg/m²	0.04		
	Data for post-consumer recycling rates for vinyl flooring is limited. BRE BREEAM PEP scheme used an energy recovery figure of 12% in its calculations. (2008)	kg/m²	0.45		



Summary, comments and additional information

Front Cover Image:



About Amtico:

LVT is in our DNA.

Amtico is a British manufacturer of industry-leading flooring. A joint venture between American Biltrite and manufacturing giant Courtaulds, we began designing and making luxury vinyl tiles (LVT) in 1964. We're located in Coventry, a historic city, globally recognised for its continued contribution to British design, craft and engineering.

Today, we sell our floors in over 130 countries, but we are the only manufacturer who can proudly say we still make a large proportion of our LVT flooring from scratch, here in the UK.

A passion for brilliance

We've been setting the standard for creative expression in floor design for a long time. And we've become pretty good at it. The formula is simple. We combine relentless dedication with top-of-class expertise. Then we add that to every single floor we make. Our people stop at nothing to ensure every one of our products delivers what's required of it — excellence.



And if you need something completely unique, our in-house design team are ready to provide advice on product choice, laying patterns and finishes. Plus, we have a team of CAD experts who will work with you to draw up your design ready for manufacture.

Where we stand on sustainability

When you choose an Amtico floor, we want you to be sure it's built on foundations that protect our planet and empower our people.

So, we are working on our strategy – a plan for tackling the major challenges, not in the next 20 years, but right now.

To read more about our strategy on sustainability, please visit https://www.amtico.com/commercial/sustainability/.



References

BSI. Sustainability of construction works – Environmental product declarations – Core rules for the product category of construction products. BS EN 15804:2012+A2:2019. London, BSI, 2019.

BSI. Environmental labels and declarations – Type III Environmental declarations – Principles and procedures. BS EN ISO 14025:2010 (exactly identical to ISO 14025:2006). London, BSI, 2010.

BSI. Environmental management – Life cycle assessment – Principles and framework. BS EN ISO 14040:2006. London, BSI, 2006.

BSI. Environmental management – Life cycle assessment – requirements and guidelines. BS EN ISO 14044:2006. London, BSI, 2006.

BS 8203:2017 Installation of resilient floor coverings - Code of practice

BS EN 651:2011 Resilient floor coverings. Polyvinyl chloride floor coverings with foam layer. Specification.

BS EN ISO 10874:2012+A1:2020 Resilient, textile and laminate floor coverings. Classification.

BS EN ISO 24340:2012Resilient floor Coverings. Determination of thickness of layers.

BS EN ISO 24346:2012 Resilient floor coverings. Determination of overall thickness.

BS EN ISO 23997:2012 Resilient floor coverings. Determination of mass per unit area.

BS EN 13501-1:2018 Fire classification of construction products and building elements. Classification using data from reaction to fire tests.

BS EN 13893:2002 Resilient, laminate and textile floor coverings. Measurement of dynamic coefficient of friction on dry floor surfaces.

BS EN 13893:2002 Resilient, laminate and textile floor coverings. Measurement of dynamic coefficient of friction on dry floor surfaces.

BS EN 1815:2016 Resilient and laminate floor coverings. Assessment of static electrical propensity.

BS EN 12664:2001 Thermal performance of building materials and products. Determination of thermal resistance by means of guarded hot plate and heat flow meter methods. Dry and moist products of medium and low thermal resistance.

BS EN ISO 717-2:2020 Acoustics. Rating of sound insulation in buildings and of building elements. Impact sound insulation

BS 8203:2017 Installation of resilient floor coverings - Code of practice

Axion Report - Zero Avoidable Waste in Flooring — Towards a Circular Economy

BRE's BREEAM PEP Scheme: - Report for Environmental Profiles for Amtico Signature and Spacia luxury vinyl tile products